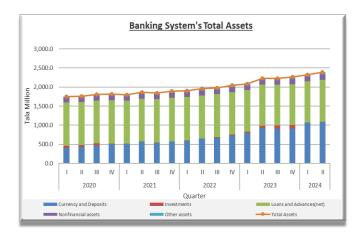
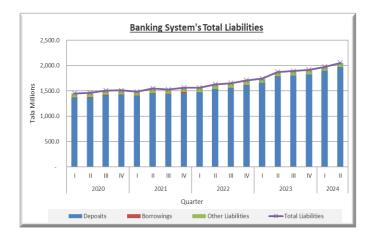
1. ASSETS

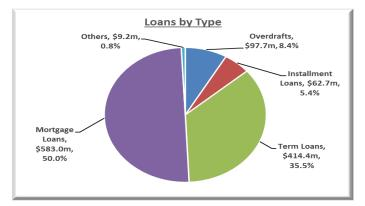


2. LIABILITIES

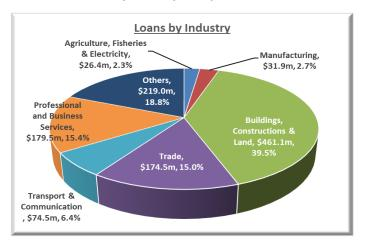


4. LOANS AND ADVANCES

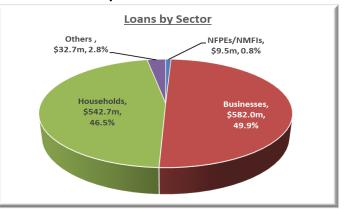
i. By Type:



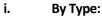
ii. By Industry Groups:

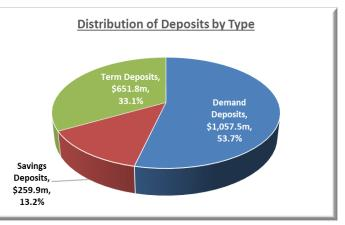


iii. By Sector:

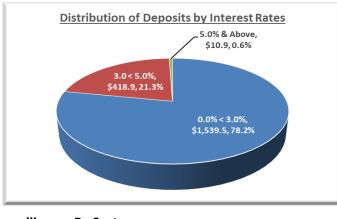


5. TOTAL DEPOSIT LIABILITIES

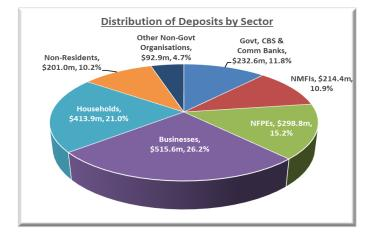




ii. By Interest Rate:



iii. By Sector:

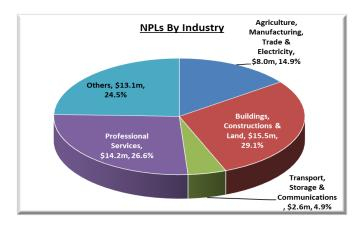


Banking System's Non Performing Loans & Provisions \$120.0 \$100.0 \$80.0 Million \$60.0 Tala \$40.0 \$20.0 \$0.0 Ш Ш IV T Ш Ш IV Т Ш ш IV L Ш 111 IV Ш 2022 2024 2020 2021 2023 Quarter

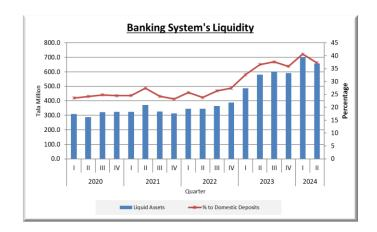
Provision for Doubtful Debts

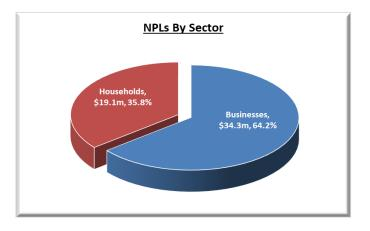
7. ASSET QUALITY & CONCENTRATION

Nonperforming Loans



6. LIQUIDITY POSITION





2